

### Submittal Data Sheet

Branch Selector Box, Flex-Series BSF6Q54TVJ



## **DESCRIPTION**

Daikin's new Flex series Branch selector boxes are engineered to be compact and provide flexibility in design, installation, maintenance, and service. Packed with Daikin technology, the new Flex series branch selector boxes fit in tight ceiling spaces. The versatile piping configurations, and the ease of maintenance and service makes the Flex series an ideal choice for commercial buildings.

## **FEATURES and BENEFITS**

- Engineered for flexibility in design with left, right and pass through piping configuration
- Ideal for tight spaces with 9-1/2" height and no service clearance requirement on top
- Series connectible up to 12 ports with up to 230 MBH downstream capacity
- Low ambient technical cooling capability down to −4F°
- Pass through configuration allows reduction in required REFNETs
- Ease of maintenance with access to EEV heads from side access panels
- · Ability to mix and match standard and flex series branch selector units
- Same piping flexibility as standard series branch selector units
- Compatible with M, P and T series indoor units and all T series VRV 3 phase heat recovery systems

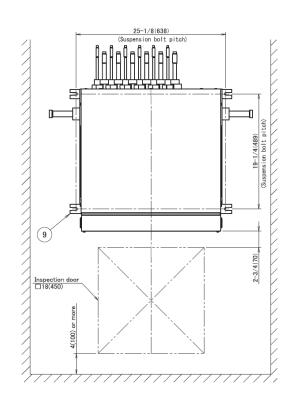
SPECIFICATIONS									
Model No:	BSF6Q54TVJ								
Туре	Multi-Port								
Power Supply	Single phase 208/230V 60Hz								
MCA / MOP	0.6 / 15								
Number of Branches	6								
Max Capacity Index o	216 / 162								
Maximum connection	54								
Max Capacity Index of in Series	230								
Piping connections	Indoor Unit	Liquid	in.	3/8 (1/4) Brazing					
		Gas	in.	5/8 (1/2) Brazing					
	Outdoor unit	Liquid	in.	5/8 Brazing					
		Suction Gas	in.	1-1/8 Brazing					
		HP/LP Gas	in.	1-1/8 Brazing					
Weight	lbs (kg)	73 (33)							
		Height	in. (mm)	9 -1/2 (241)					
Dimensions		Width	in. (mm)	23-3/8 (593)					
		Depth	in. (mm)	23-3/4 (603)					
Sound Level	Operating Sound /	Max Sound	dB(A)	40.5 / 50					
Refrigerant	R410A								
Optional Accessory		Pipe Reducer Kit	Part Number	KHFP26A200T					

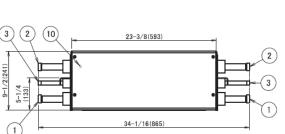


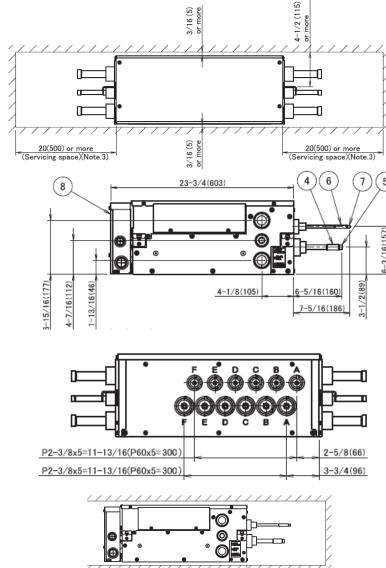
# **Submittal Data Sheet**

Branch Selector Box, Flex-Series BSF6Q54TVJ

# **DIMENSIONAL DRAWINGS**







7	Indoor unit liquid pipe connection port (Note. 4)	φ1/4(φ6.4) Brazing connection			
6	Indoor unit liquid pipe connection port (Note.4)	φ3/8(φ9.5) Brazing connection			
5	Indoor unit gas pipe connection port (Note. 4)	φ1/2(φ12.7) Brazing connection			
4	Indoor unit gas pipe connection port (Note.4)	φ5/8(φ15.9) Brazing connection			
3	Outdoor unit liquid pipe connection port (Note. 5, 6)	φ5/8(φ15.9) Brazing connection	1 0	Ground terminal	M4
2	Outdoor unit HP/LP gas pipe connection port (Note. 5, 6)	φ1-1/8(φ28.6) Brazing connection	9	Hanger brackets	M8~M10
1	Outdoor unit suction gas pipe connection port (Note. 5, 6)	φ1-1/8(φ28.6) Brazing connection	8	Control box (Note. 1)	
No.	Part name	Remark	No.	Part name	Remark

Daikin North America LLC, 19001 Kermier Rd, Waller TX, 77484 www.daikinac.com www.daikincomfort.com rvicing space) (Note.3)